

■Sales dept.

Membrane ATT New Tower 10F, 2-11-7, Akasaka, Minato-ku, Tokyo

Sales Dept. 107-0052 JAPAN

TEL +81-3-6230-4424 FAX +81-3-6230-4446

■Head office & branches

Head Office ATT New Tower 10F, 2-11-7, Akasaka, Minato-ku, Tokyo

107-0052 JAPAN

TEL +81-3-6230-4414 FAX +81-3-6230-4413

Fukuoka Otemon Pine Building, 5F, 1-1-12, Otemon, Chuo-ku, Head Office Fukuoka 810-0074 JAPAN

TEL +81-92-724-1414 FAX +81-92-724-1413

ATT New Tower 10F, 2-11-7, Akasaka, Minato-ku, Tokyo

Tokvo 107-0052. JAPAN Branch

TEL +81-3-6230-4411 FAX +81-3-6230-4412

Nishiki Park Building, 10F, 2-4-3, Nishiki, Naka-ku, Nagoya

Nagoya 460-0003, JAPAN Branch

TEL +81-52-229-1511 FAX +81-52-229-1512

Nissay Shin-Osaka Bldg., 16F, 3-4-30, Miyahara, Yodogawa-ku, Osaka 532-0003, JAPAN

TEL +81-6-6398-6714 FAX +81-6-6398-6712

Fukuoka

Branch

Otemon Pine Building, 5F, 1-1-12, Otemon, Chuo-ku,

Fukuoka 810-0074, JAPAN

TEL +81-92-724-1411 FAX +81-92-724-1412

ISO 9001 and 14001 certified

Chukoh Chemical Industries has been certified under ISO 9001 and 14001, which are international standards for quality and environmental

■Scope of registration / Design, manufacture, and sale of products containing fluororesin and products with fluororesin or silicone resin coatings. Design and management of consignment manufacturing of biodegradable resin products.

Contact Information

For inquiries on our products in general, please make inquiries by

mail: support@chukoh.co.jp



Caution

- Do not use for medical applications or other usages involving a contact with human body.
- Observe the related laws and regulations for disposal. Do not incinerate in any case.
- Do not use at the temperature exceeding the maximum service temperature.
- Please read the catalogue and product safety data sheet (SDS) on our website to maintain the original functions of product and ensure safe use.









Framed Membrane Structure

Types of framed structures that are composed of frames formed into threedimensional shapes such as mountain-shapes, arch-shapes, etc. and membrane materials covering those frames as roofs and walls.

Suspension Membrane Structure

Types of structures that use suspending membrane materials as their main structural elements.

Air-supported Structure

Types of Structures that are supported by air fed into space totally covered with membrane materials.

Saving of Energy Cost

SKYTOP products have the high reflectivity and low absorption rate of sunlight as well as small heat capacity. So, the influx of solar energy into the inside of buildings is held low.

Comfortable Space Filled with Natural Light

The sunlight through SKYTOP changes into naturally diffused light with faint shadows, so that you can see things in their original colors that they have outdoors. In addition, since SKYTOP let in enough amount of light to grow plants indoors, comfortable spaces with outdoor feelings can be obtained.

Flexible Design Spreading Image

Since membrane structures generally cover large space with membrane materials without using internal support elements, flexible design and versatile space utilization are realized.

Everlastingly Clean Appearance

Thanks to the anti-stick property and water repellency of fluoroplastics, dust and smudge piled up on the SKYTOP surface are washed away every time it rains.

As a result, the SKYTOP surface is kept clean and white.

Characteristics

Incombustibility


SKYTOP products, which are composed of incombustible polytetrafluoroethylene (PTFE) resins and glass cloths properties have excellent incombustibility.

Toughness

In general, as the diameter of the fiber filament decreases, its tensile strength per unit area increases and its diameter of loop decreases. Since SKYTOP uses B filaments that are currently the finest glass fiber filament in the world, the sufficient strength and safety of membrane structures are ensured when the structures are composed of SKYTOP products.

Solar Transmission

SKYTOP is translucent, so that sufficient natural light to grow plants can be obtained inside the structures. Since the light through SKYTOP changes into naturally diffused light with faint shadows, inner space with soft feelings can also be created.



Thermal Properties

The original white color of SKYTOP reflects most of the solar energy, so, the influx of heat into the building is minimized. In addition, the adoption of the double-layer membrane structures, which use inner membrane materials, further improves the thermal insulation effect under air-conditioning.

Weatherability

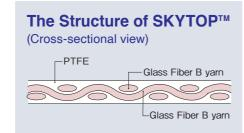
As SKYTOP is fully coated with PTFE resins, it is unaffected by ultraviolet light and airborne pollutants. Therefore, it is capable of maintaining the function and safety as a roof material for a long period.

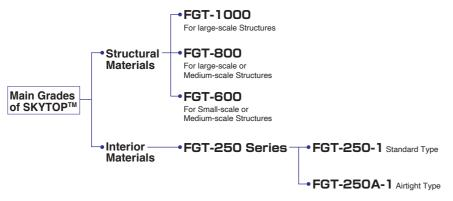
Self-cleaning Property

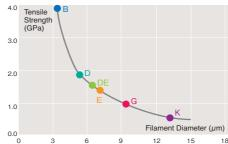
Dust and airborne pollutants that are deposited on the SKYTOP surface are washed away every time it rains, so that the SKYTOP surface is kept clean everlastingly without any special cleaning.

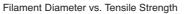
Sound Absorption Property

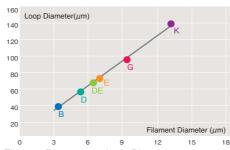
Since Interior membrane materials have moderate flexibility and air permeability, they give excellent sound absorption property to the membrane structures. The adoption of them as inner membranes of double-layer membrane structures will enhance acoustic effects inside the structures.



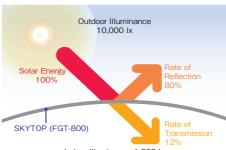




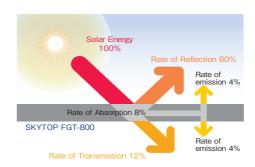




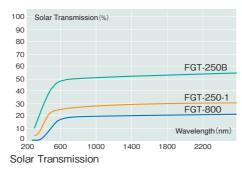
Filament Diameter vs. Loop Diameter

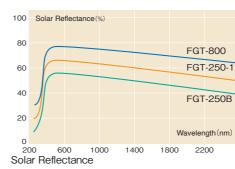


Indoor Illuminance 1,300 lx Indoor Illuminance (FGT-800)



Solar Energy Balance (FGT-800)





Structual Materials

Items		Unit	FGT-1000	FGT-800	FGT-600	Test Method	
Thickness	(nominal)	mm	1.00	0.80	0.60	ISO 2286-3	
Weight	(nominal)	g/m²	1700	1300	1000	ISO 2286-2	
Tensile Strength (minimum)	Warp	N/2.5cm	4400	3520	2940	- ASTM D 4851	
	Fill		4000	2820	2350		
Tensile Strength (minimum)	Warp	N/5cm	8200	7000	5800	ISO 1421 or DIN 53354	
	Fill		7500	6000	4600		
Tear Strength (minimum)	Warp	N	360	260	200	- ASTM D 4851	
	Fill		400	260	200		
Tear resistance (minimum)	Warp	N	500	400	350	DIN 53363	
	Fill		550	400	380		
Solar Transmission after bleaching (nominal)		%	10	12	15	ASTM E 424	
Solar Reflectance after bleaching (nominal)		%	82	80	78	ASTM E 424	

^{*}Values shown above are standard values.

Interior Materials

Items		Unit	FGT-250-1	FGT-250A-1	Test Method			
Thickness	(nominal)	mm	0.35	0.40	ISO 2286-3			
Weight	(nominal)	g/m²	470	600	ISO 2286-2			
Tensile Strength (minimum)	Warp	- N/2.5cm	1920	1640	- ASTM D 4851			
	Fill	- IN/ Z.JCIII	1440	1250	A31W D 4031			
Tensile Strength (minimum)	Warp	- N/5cm	3600	3000	ISO 1421 or			
	Fill	- IN/ SCIII	2700	2300	DIN 53354			
Tear Strength (minimum)	Warp		170	110	ACTM D 4051			
	Fill	Ν	100	80	ASTM D 4851			
Tear Strength (minimum)	Warp		280	190	DIN 50000			
	Fill	N	180	140	DIN 53363			
Solar Transmission bleaching	n after (nominal)	%	19	18	ASTM E 424			
Solar Reflectance bleaching	after (nominal)	%	78	78	ASTM E 424			
Air Permeability	(nominal)	cm³/cm²•s	8	_	JIS L 1096			
Sound Absorption Coefficient	(nominal)	NRC	0.45	_	JIS A 1409			
* Values shown above are standard values.								

Obtained Certifications

Fire Performance	FGT-1000	FGT-800	FGT-600	FGT-250	Test Method		
Incombustibility of substrates		Pass	Pass	Pass	Pass	ASTM E 136	
Burning characteristics	Flame spread	0	0	0	0	ASTM E 84	
	Smoke density	15	0	5	5		
Fire resistance of roof coverings		ClassA	ClassA	ClassA	-	ASTM E 108	
Flame resistant	Large scale	Pass	Pass	Pass	Pass	NFPA 701	
	Small scale	Pass	Pass	Pass	Pass		
Non-combustibility of substrates		Pass	Pass	Pass	-	BS 476 Part 4	
Ignitability		Р	Р	Р	-	BS 476 Part 5	
Fire propagation		I=3.5	I=2.8	I=2.2	-	BS 476 Part 6	
Spread of flame		Class 1	Class 1	Class 1	-	BS 476 Part 7	
Incombustibility certification		Pass	Pass	Pass	Pass	Building Standard Law of Japan	
Fire behaviour of building materials and elements		Class B1	Class B1	Class B1	Class B1	DIN 4102	

^{*}For other grades, please contact us.


SKYTOP™

Architectural Membrane

Structures

SKYTOP is used in various buildings around the world by advantage of its excellent features such as dirt-resistant, lightweight and flexible design.

■1987 ~ 2000



■Ecopa Stadium

■Inazawa Station

Completed: 1999 Location: Aichi

Completed: 2000 Location: Shizuoka

■Shellcom Sendai Completed: 1999 Location: Miyagi



■Kashima Soccer Stadium Completed : 2000 Location: Ibaragi



■Inzai Elementary School Completed: 1991 Location: Chiba



■Tokyo Dome Completed: 1987 Location: Tokyo



■Kokura Racecourse Completed: 1995 Location: Fukuoka



■Yamaguchi Prefectural Kirara Park Completed: 2000 Location: Yamaguchi



■Koriyama Station Taxi Stand Completed: 1999 Location: Fukushima

2001~2010



■Jeju World Cup Stadium Completed: 2001 Location: Korea



■ Nelson mandela Bay Stadium

Completed: 2007 Location: Republic of South Africa



■YasMarinaCircuit Completed: 2008 Location: Abu Dhabi



■ Motosumiyosi Station Completed: 2006 Location: Kanagawa



■Shanghai Pudong International Airport Completed: 2006 Location: China



■Pompidou Centre Metz Completed: 2010 Location: France

■2011 ~ present



■Kanaya Kindergarten





■Hakata Station Completed: 2011 Location: Fukuoka



■J-VILLAGE All-weather football practice field Completed: 2018 Location: Fukushima



■Takanawa Gateway Station Completed: 2020 Location: Tokyo



■Nagasaki Prefectural Sport Stadium Completed: 2013 Location: Nagasaki



■Haneda Airport Terminal 3 Completed: 2013 Location: Tokyo